



<u>Cotton Industries Invoice – 1.0</u>



Alpha Automation Pvt. Ltd.

Head Office

104-The Grand Apurva, Nr. Hotel Fortune Palace,

Nr. Digjam Circle, Airport Road - JAMNAGAR -Gujarat (India)

Phone No.: +91-288-2713956/57/58, 9023726215/16, 9099908115, 9825036442

Email : mail@aaplautomation.com

Branch Office

Rajkot : 807-Dhanrajni Complex, Nr. Hotel Imperial Palace, Dr. Yagnik

Road, RAJKOT (Gujarat).

Gandhidham: 92-GMA Building, 2nd Floor, Plot No. -297, Sector-12B.

GANDHIDHAM (Gujarat)



© 2020 Alpha Automation Pvt. Ltd. All rights reserved.

Tally, Tally 9, Tally9, Tally.ERP, Tally.ERP 9, Shoper, Shoper 9, Shoper POS, Shoper HO, Shoper 9 POS, Shoper 9 HO, TallyDeveloper, Tally.Server 9, Tally Developer, Tally. Developer 9, Tally.NET, Tally Development Environment, TallyPrime, TallyPrimeDeveloper, TallyPrime Server, Tally Extender, Tally Integrator, Tally Integrated Network, Tally Service Partner, TallyAcademy & Power of Simplicity are either registered trademarks or trademarks of Tally Solutions Pvt. Ltd. in India and/or other countries. All other trademarks are properties of their respective owners.

Version: Alpha Automation Pvt. Ltd. / Cotton Industries Invoice /1.0/ Oct-2020



<u>Cotton Industries Invoice – 1.0</u>

Introduction

This module facilitates the user to Print Cotton Industries Invoice. This will ask the user Basic requirement of cotton Industries.

Benefits

• User gets Two Option to print the cotton Invoice. 1)Cotton Bales 2)Cotton Seeds.

What's New?

• Compatible with TallyPrime

Important!

Take back up of your company data before activating the Add-on.

Once you try/purchase an Add-on, follow the steps below to configure the Add-on and use it.

Installation

- 1. Copy the TCP file in TallyPrime Folder.
- 2. Gateway of Tally → F1 (Help) → TDL & Add-on → F4 (Manage Local TDL) → Select Yes in Load TDL on Startup and give the file name of TCP File. After pressing the Enter Key will show TDL Status which should be as Loaded.

System requirements:

No additional hardware / software infrastructure is required for executing and operation this applications module

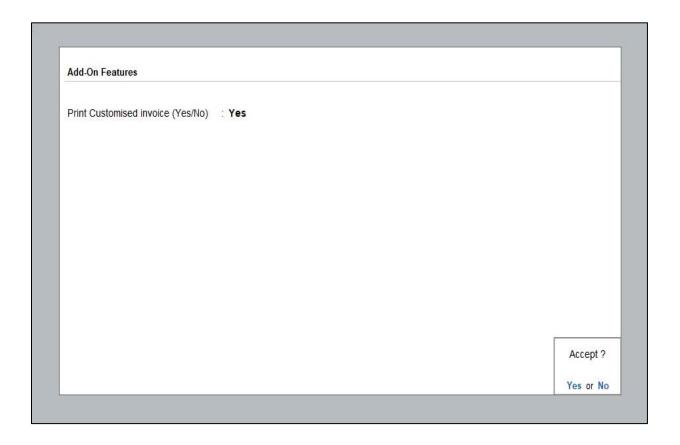


1. Activate the Add-on.

For TallyPrime Release 1.0

Go to Gateway of Tally → F1: Help → TDL & Add-On → F6: Add-On Features. Alternatively, you may press CTRL + ALT + T from any menu to open TDL Management report and then press F6: Add-On Features

Set "Yes" to the option "Print Customized Invoice?"

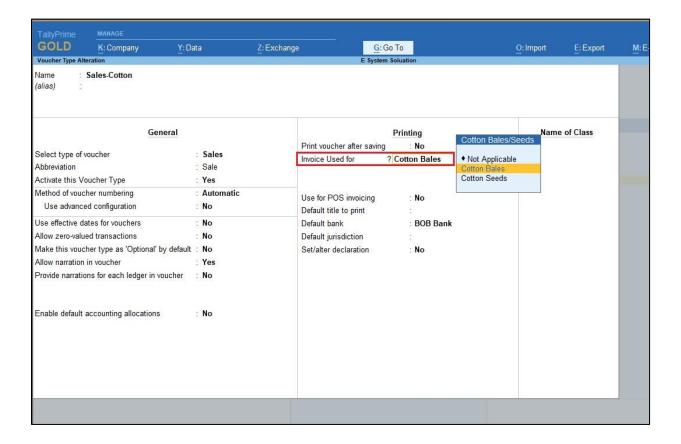




Detailed User Guide:

1. Go to Gateway of Tally → Alter → Voucher Type → Select sales voucher.

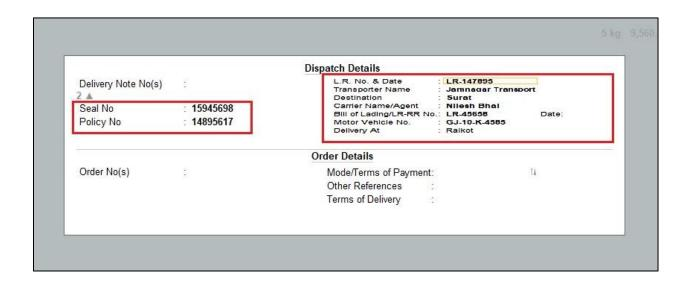
Select Cotton Bales or Cotton Seeds to "Invoice Used For?"



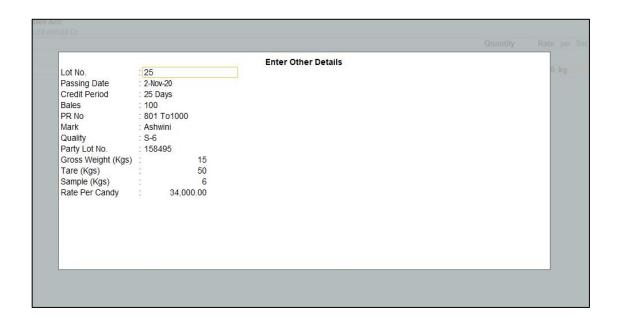


2. Go to Gateway of Tally > Vouchers > Make a Sales bill.

Fill the dispatch details like LR No, Transport Name, Destination, and Vehicle No. Deliver At, Agent Name as Shown below.



After Selection of Stock Item other details will be asked:





3. Invoice as Shown Below:

E	System So 104 - the Grand ApurvaNr. Jamnagar Phone No: Email Id:mail@aaplauto	Digjan	n Circle,	n	
Debit Memo					
GST No : 24AASDWEWR				PAN No :	CMPPANANN
M/s.		Invoice No : 1			
Ashwini Enterprise Shop No.11, Madhav Square		Invoice Date : 1-Nov-20			
Shop No.11 , Madhav Square GSTIN No. :		22879	Details		
Place Of Supply: Gujarat, State Code: 24		Passing Date Payment Terms			
PAN No. :		Due Date		: 25 Days : 27-11-2020	
Transport C Transporter : Jamnagar Transport Truck No. : GJ-10-K-4585 LR Builty No. : LR-147895 Container No. : 4584956 Seal No. : 15945698		V-27-0-2	icy No	: 14895617	
Description	Weight Unit	1	HSN Code	Rate (Qntl)	Amount
Bales No. of Cotton Bales : 100 Lot No. : 25 Party Lot No. : 158495 Party Marks : Ashwini Quality : \$-6 PR No. : 801 To1000 Rate Per Candy (Rs.) : 34,000.00 Rate Per Quintal (Rs.): 9,560.80	Gross Weight (Kgs) : Less : Tare (Kgs) : Less : Sample (Kgs) : Net Weight (Quintal) :	15.00 50.00 6.00 5.00	148562	9,560.80	47,804
Delivery At : Rajkot			Sub	Sub Total 47,804.00	
Rupees : INR Fifty Six Thousand Four Hundred Eight and Seventy Two paise Only				CGST 4,302.3	
Remarks :			SG	SGST 4,302.	
Bank Details Bank Name: State Bank of India A / C No. : 020505000287 Bank Branch : Jamnagar IFSC Code : ICIC0000205 Terms & Condition :			Gra	Grand Total ₹ 5	
				(Aı	uthorised Signatory

If User wants to Print Bank details it can be printed by setting "Yes" to print bank details in F12 Settings.



FAQ

Which version/release of TallyPrime does the add-on support?

This add-on will work only from TallyPrime Release 1.0 onwards.

How will I get support for this add-on?

For any functional support requirements please do write to us on mail@aaplautomation.com or call us at +91-288-2713956/57/58, +91-9023726215/16, 9099908115, 9825036442.

If I need some enhancements / changes to be incorporated for the add-on, whom should I contact?

Please to write to us on <u>mail@aaplautomation.com</u> with your additional requirements and we will revert to you in 24 hours.

Will new features added be available to us?

We offer one year availability of all support and new features free of cost. After one year, nominal subscription cost will be applicable to you to continue to get free support and updates.

What will happen after one year?

There is no fixed annual charge to be payable mandatory. However if any changes are required in our Add-On to make compatible with New Release of TallyPrime then the modification Charges will be applied.

I am using a multi-site. Can I use the same Add-on for all the sites?

No, one Add-on will work only for 1 site. You need to purchase again if you want to use the same Add-on for more sites.

TDL Management screen shows errors with the Add-on. What do I do?

Check whether the error is because of the Add-on or because of clashes between 2 TDLs (An add-on is also a TDL). In case of clashes, disable one or more TDLs and check which TDL has the error. If the Add-on has a problem, you can report it to us.

Cotton Industries Invoice – 1.0



My Tally went into educational mode after installing the add-on. What do I do? Go into Gateway of Tally \rightarrow Press F1 (Help) \rightarrow TDL & Add-on \rightarrow Press F4 and remove the Add-on from the list and Restart Tally.

Cotton Industries Invoice – 1.0